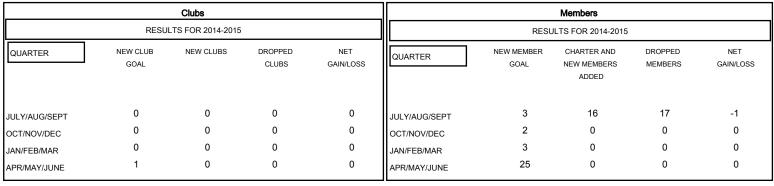


MONTHLY MEMBERSHIP PROGRESS REPORT

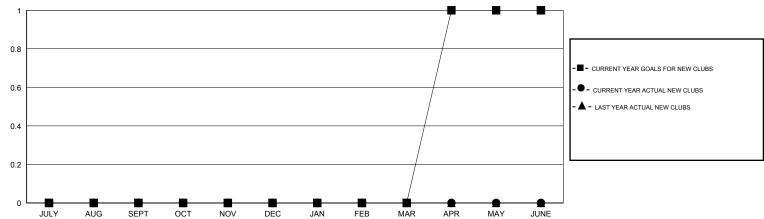
District 13 A

Results as of: 9/30/2014

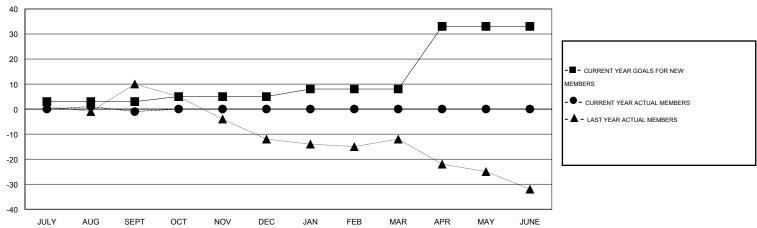




GOALS AND ACTUAL NEW CLUBS CUMULATIVE



GOALS AND ACTUAL MEMBERS CUMULATIVE



| DROPPED CLUBS: 0 | | 9 CLUBS OF 42 ADDED 1 OR MORE NEW MEMBERS | GENDER DISTRIBUTION MALE 1,004 (81.36%) FEMALE 230 (18.64%) | | |
|------------------|----|----------------------------------------------|---------------------------------------------------------------|---------------|-----|
| DROPPED MEMBERS | | | FEMALE | 230 (10.0470) | |
| DECEASED | 0 | CLICK HERE FOR HEALTH ASSESSMENT DATA | FAMILY UNIT MEMBERS | | 207 |
| OTHER | 17 | | HEAD OF HOUSEHOLD | | 101 |
| TOTAL | 17 | | NON-HEAD OF HOUSEHOLD |) | 106 |